

Your Vision, Our Future

UROLOGY

Endourology

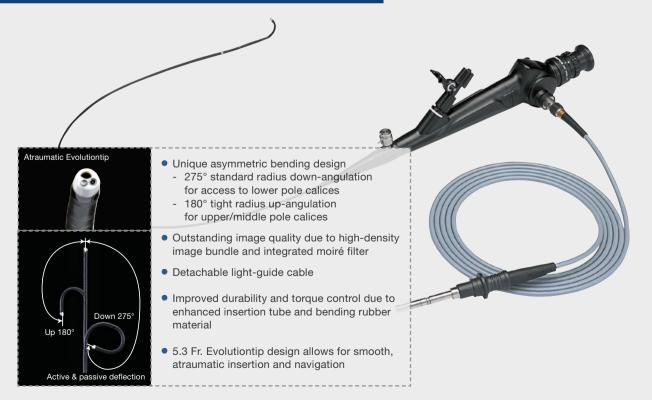
System for Urology



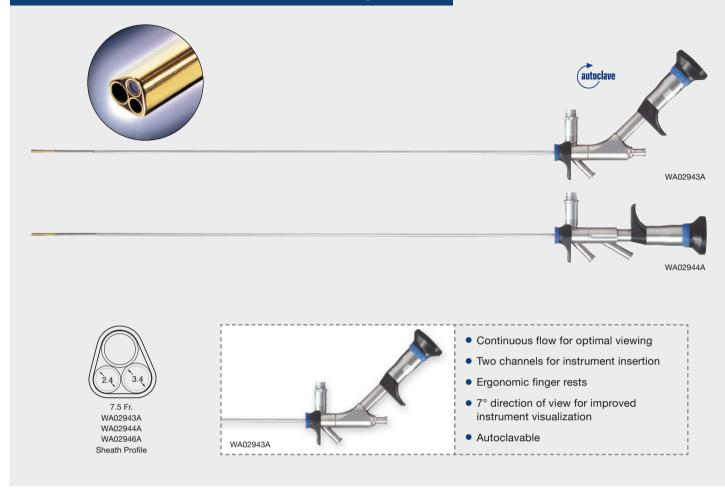
EndoEYE Video Ureteroscope




URF-P5 Flexible Uretero-Renoscope



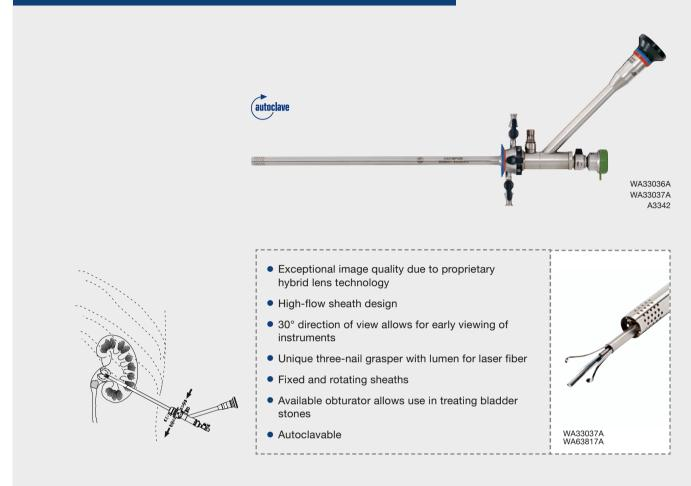
Dual Channel OES 4000 Ureteroscope



Single Channel OES Pro Ureteroscope



OES Pro High-Flow Nephroscope



OES Pro Mini-Nephroscope



Optical Urethrotome



LUS-2 Ultrasonic Lithotriptor



W7.053.461 2.8 08/09 Printed in Germany

OLYMPUS

Published by OLYMPUS MEDICAL SYSTEMS CORPORATION **OLYMPUS WINTER & IBE GMBH**


Distributed by OLYMPUS AMERICA INC.

2951 Ishikawa-cho, Hachioji-shi, Tokyo 192-8507, Japan

Kuehnstraße 61, 22045 Hamburg, Germany

VISERA Imaging Platform

VISERA Urology Camera Head







OTV-S7V-B

VISERA



• Applicable for all endoscopic procedures

- Compatible with all surgical endoscopes, including videoscopes
- Digital recording and output of both still and moving images
- Picture-in-picture function